

# BBL Seminar Handout

June 23, 2011

"Opening Japan - Comparisons with other G20 countries and lessons learned from international experience"

Dirk Pilat & Andrea Beltramello

http://www.rieti.go.jp/jp/index.html



# Opening Japan

Comparisons with other G20 countries and lessons learned from international experience

Dirk Pilat & Andrea Beltramello

dirk.pilat@oecd.org and andrea.beltramello@oecd.org

Directorate for Science, Technology and Industry

OECD

### Outline

- The role of openness for economic growth
- International comparison of openness –
   Japan vs. other G20 countries
- Policies supporting openness



### Outline

- The role of openness for economic growth
- International comparison of openness Japan vs. other G20 countries
- Policies supporting openness



# Openness and economic growth

- Openness is a key determinant and driver of economic growth
- Many dimensions of openness:
  - Trade
  - -FDI
  - Circulation of people
  - R&D, technology and knowledge
- Importance of outward flows



# Impacts of openness (I)

- Economies benefit on the whole from increased openness:
  - Specialisation and economies of scale
  - Product and labour market competition
  - Intra-industry reallocations and reduction of inefficiencies
  - Access to knowledge and ideas, supporting innovation and technology diffusion
- Overall: openness contributes to achieving and sustaining high rates of output and productivity growth



# Impacts of openness (II)

- But: adjustment costs and potentially some negative impacts, e.g. at the local level
- Therefore, importance of complementary policies, e.g. labour market and social policies



### Outline

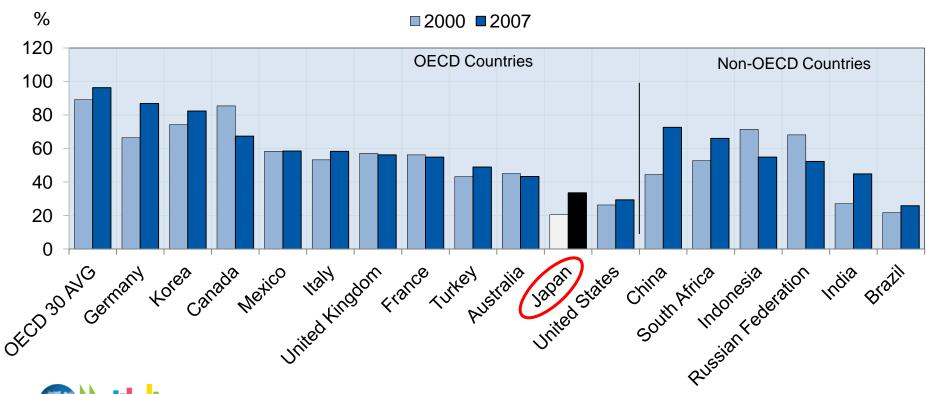
- The role of openness for economic growth
- International comparison of openness Japan vs. other G20 countries
- Policies supporting openness



### International trade

# Clear trend towards increased openness in most countries including Japan

Sum of exports and imports, goods and services As a percentage of GDP, at current prices.

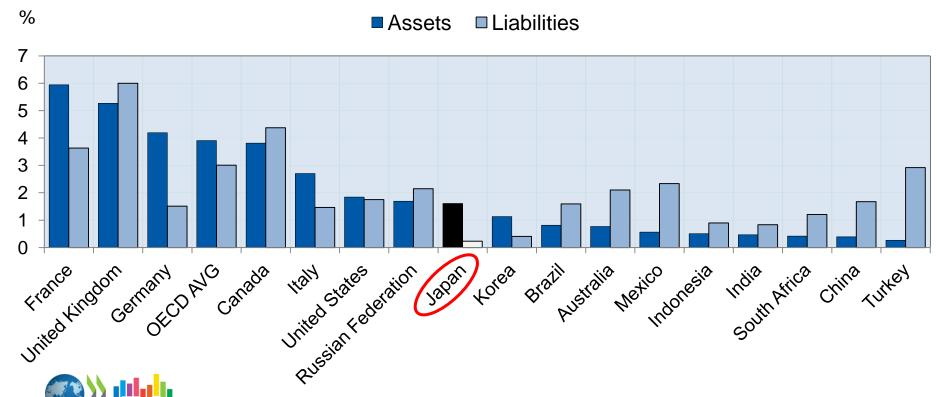




## International investment

Long term trend by Japanese companies to develop activities abroad, but Japan lags markedly in inward foreign investment

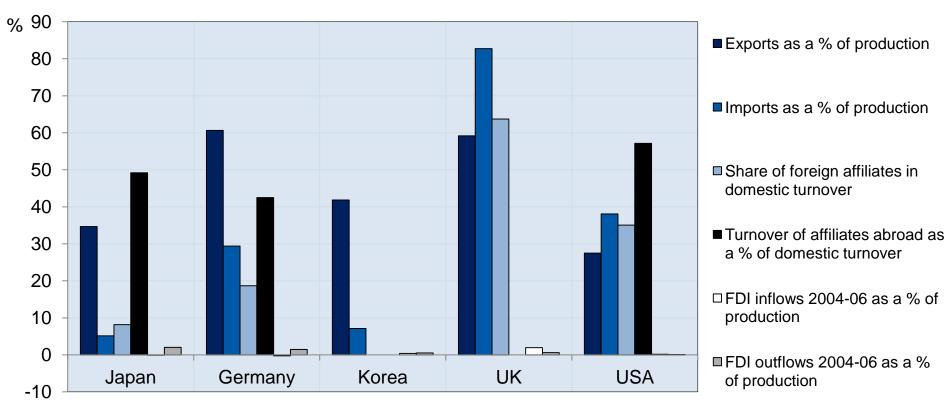
Foreign direct investment assets and liabilities as a percentage of GDP Average 2005-2008



#### International trade and investment, industry level (I)

#### Large outbound activities in some sectors...

#### Transport equipment (ISIC 34+35)

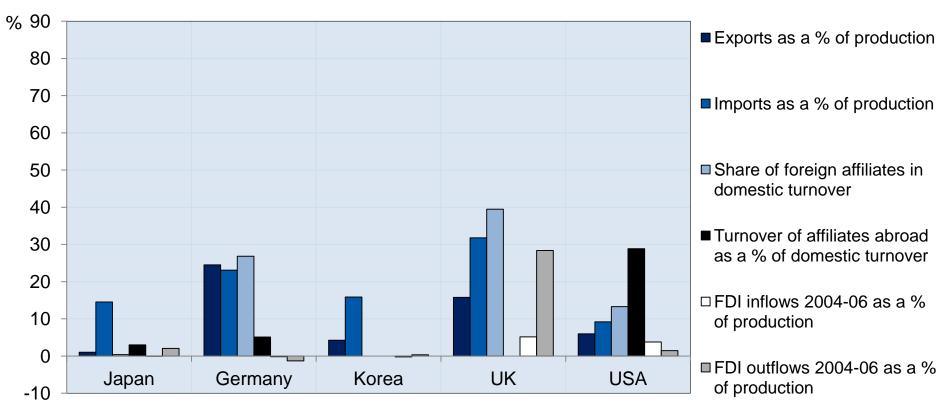




#### International trade and investment, industry level (II)

#### ... while other sectors are significantly less internationalised.

#### Food, beverages and tobacco

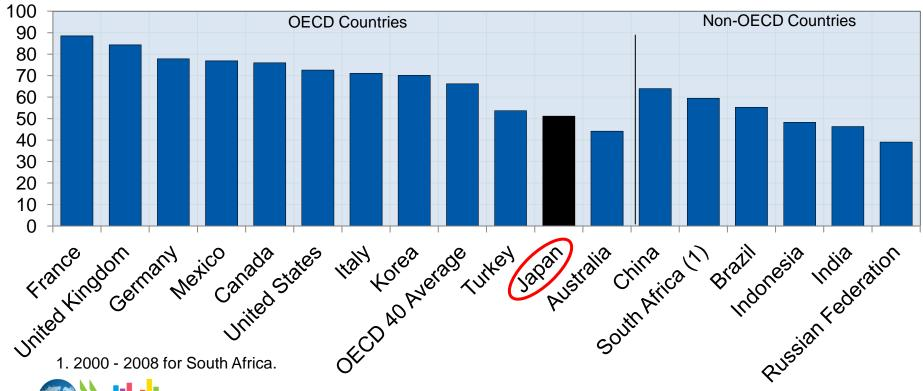




# Global value chains (I)

Intra-industry trade increases with development of GVCs; larger countries tend to have lower values, particularly Japan

Index of intra-industry trade in manufactures Average 1997-2008



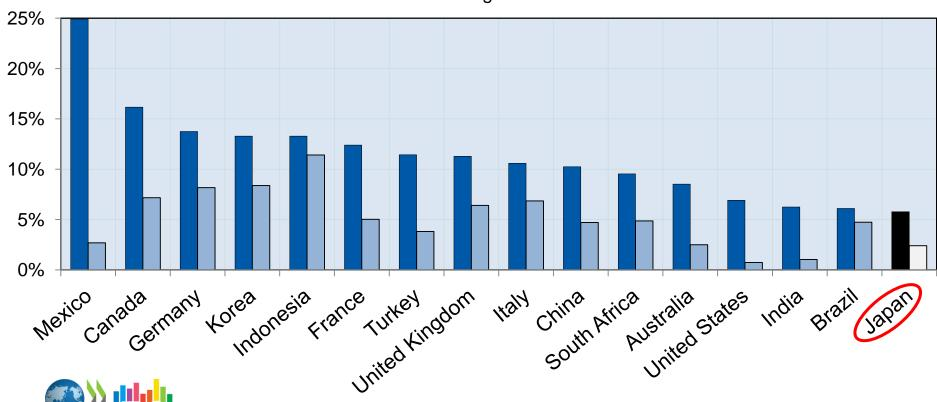


# Global value chains (II)

Like other larger countries, Japan shows a low degree of offshoring both in services and manufacturing

Offshoring of manufacturing and services, by country, 2005 Imported intermediates as share of total intermediates

Manufacturing Services

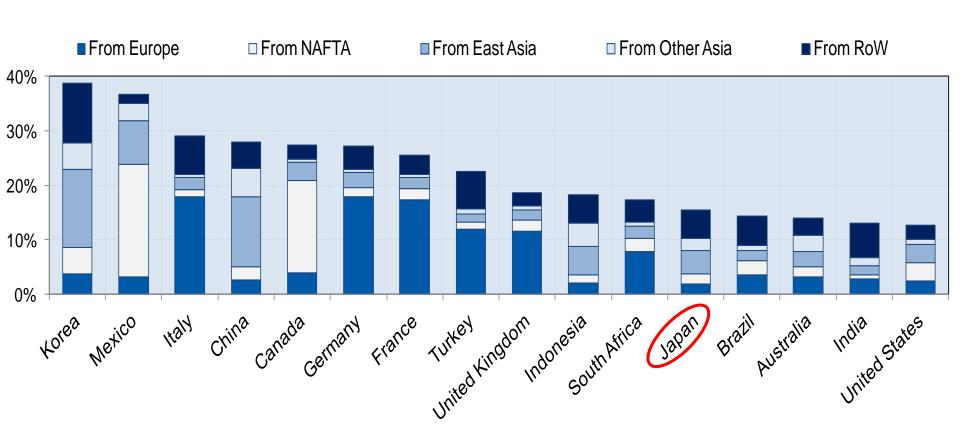


Source: OECD (2010), OECD Economic Globalisation Indicators 2010, OECD, Paris.

# Global value chains (III)

#### Japan is heavily integrated with other countries in East Asia

Import content of exports with partner countries, 2005

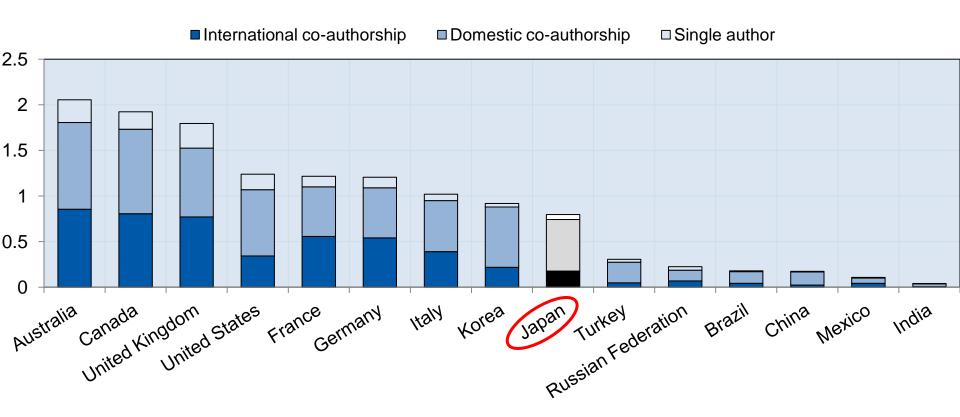




# Internationalisation of knowledge (I)

#### International scientific collaboration in Japan is low

Scientific articles per capita, by type of collaboration, 2008

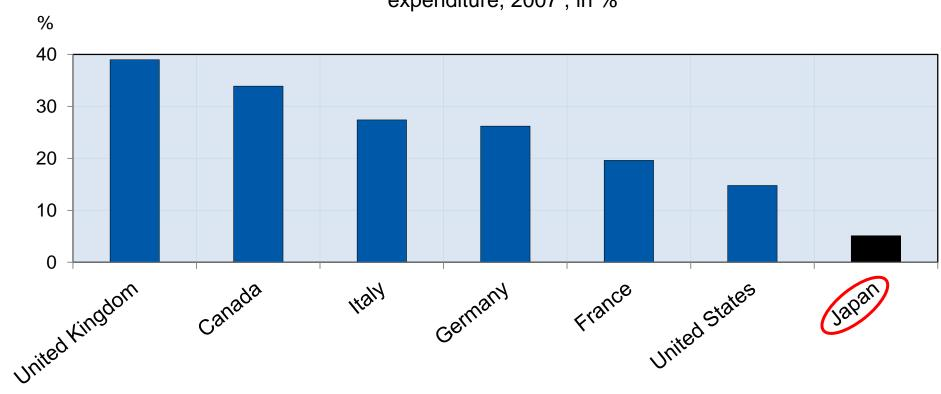




# Internationalisation of knowledge (II)

Contribution of foreign affiliates to business R&D in Japan is low

The share of foreign-controlled affiliates in total business sector R&D expenditure, 2007, in %

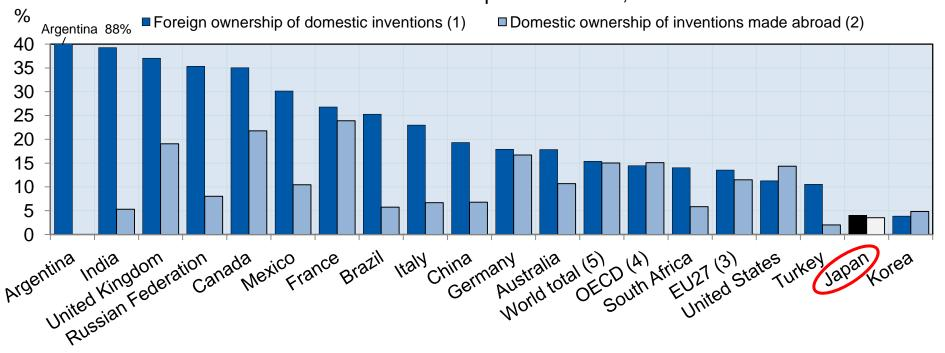




# Internationalisation of knowledge (III)

Limited importance of foreign firms controlling domestic inventions in Japan, and of inventions made abroad controlled by Japanese firms





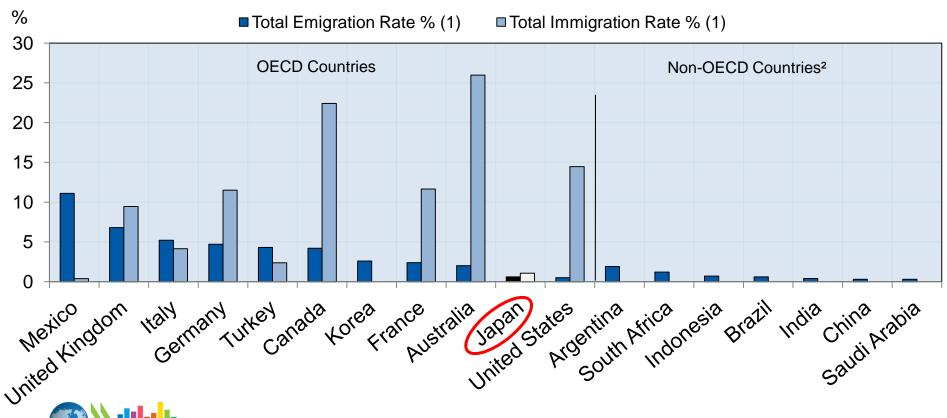
- 1. Share of PCT patent applications owned by foreign residents in total patents invented domestically. Coverage: countries/economies with more than 200 PCT filings over the period.
- 2. Share of PCT patent applications invented abroad in total patents owned by country residents. Coverage: countries/economies with more than 200 PCT filings over the period.
- 3. All patents that involve international co-operation.
- 4. Patents of OECD residents that involve international co-operation.
- 5. The EU is treated as one country; intra-EU co-operation is excluded.



# Internationalisation of labour (I)

# Inbound and outbound flows of persons to and from Japan are significantly lower than for other countries

Total Migration Rates<sup>1</sup>, circa 2000 Number of immigrants and emigrants as a share of total domestic population



# Internationalisation of labour (II)

A small share of the Japanese labour force is foreign

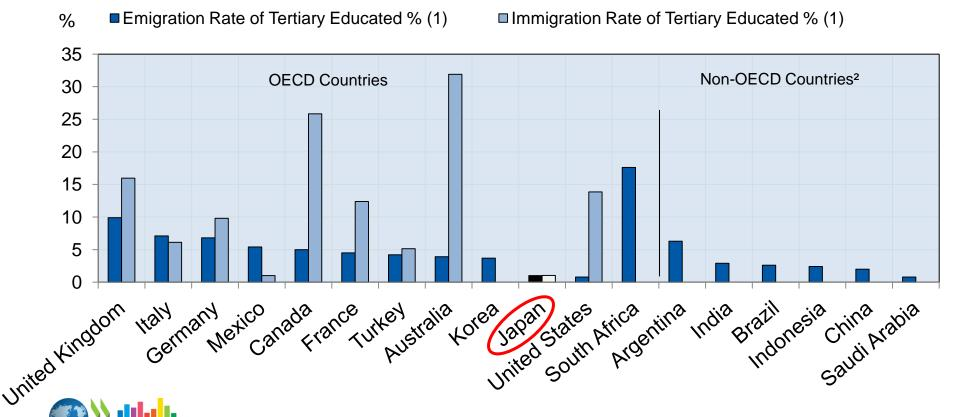
Stocks of foreign labour force, in % % **2008** ■2000 10 8 6 4 2 0 Italy (2007) United Kingdom Germany



### Internationalisation of highly skilled human capital

# Japan participates only to a limited extent in global brain circulation compared to other OECD G20 countries

Migration Rates of Tertiary Educated, population 15+, circa 2000 Number of tertiary educated emigrants and immigrants as a share of total tertiary educated population

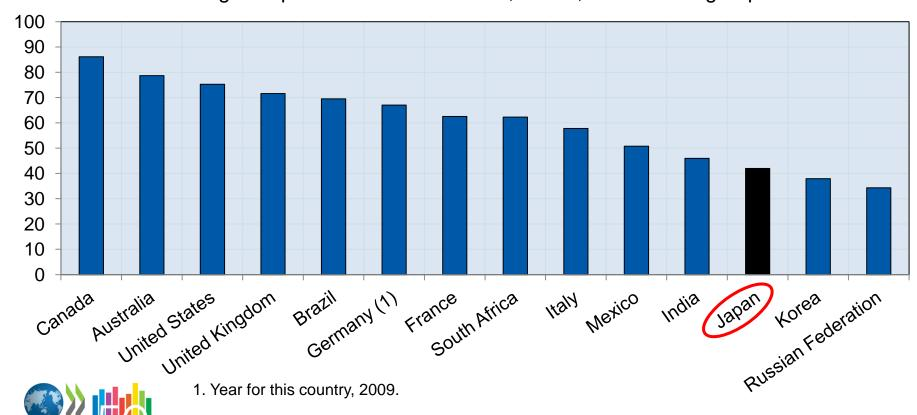


# Cultural diversity

# Limited acceptance of people from different racial, ethnic and cultural groups in Japan.

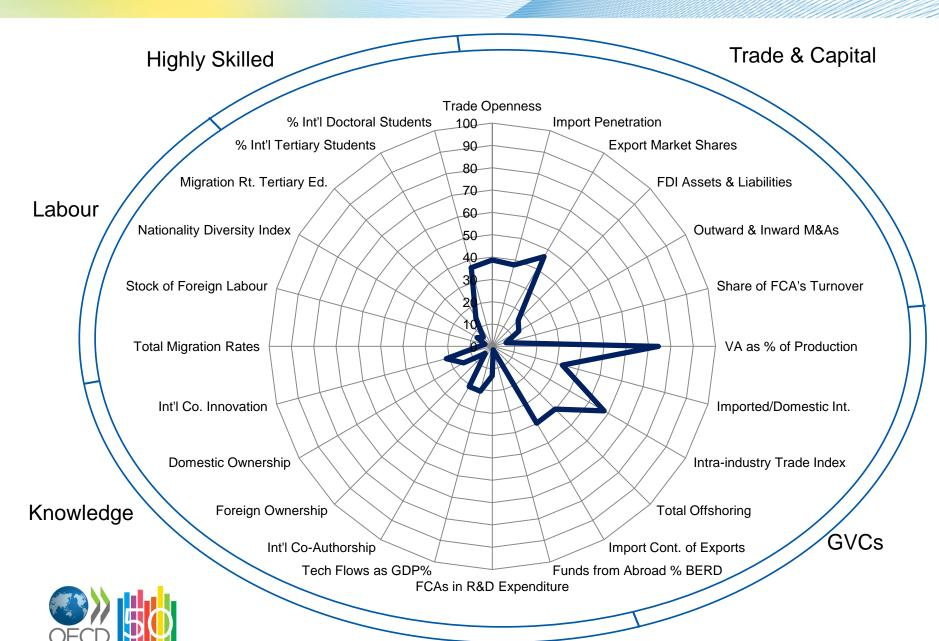
Gallup Diversity Index, 2008

Percentage of respondents answering positive to each of the three questions concerning acceptance of different racial, ethnic, and cultural groups.

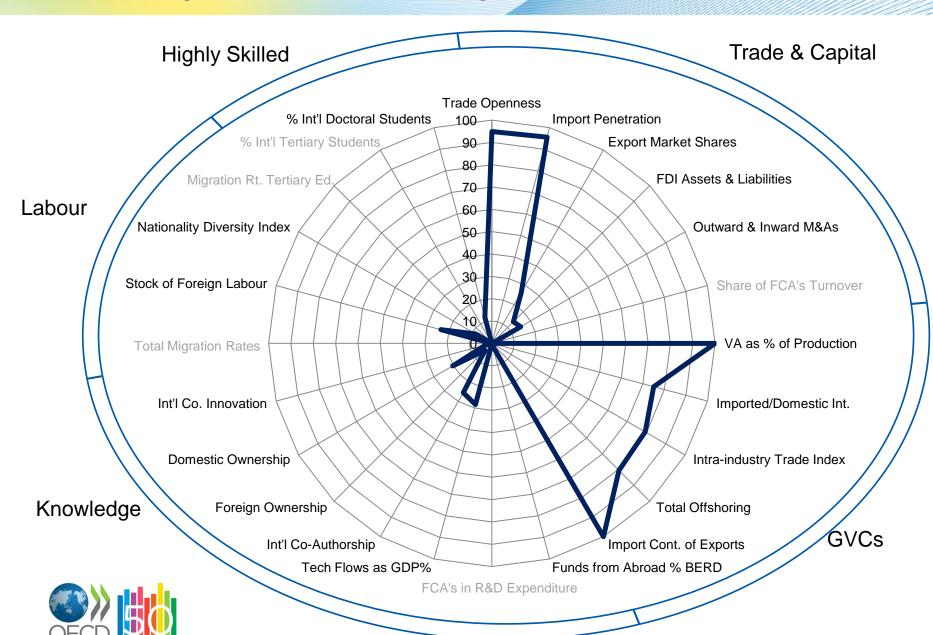


Source: Gallup World Poll, 2008.

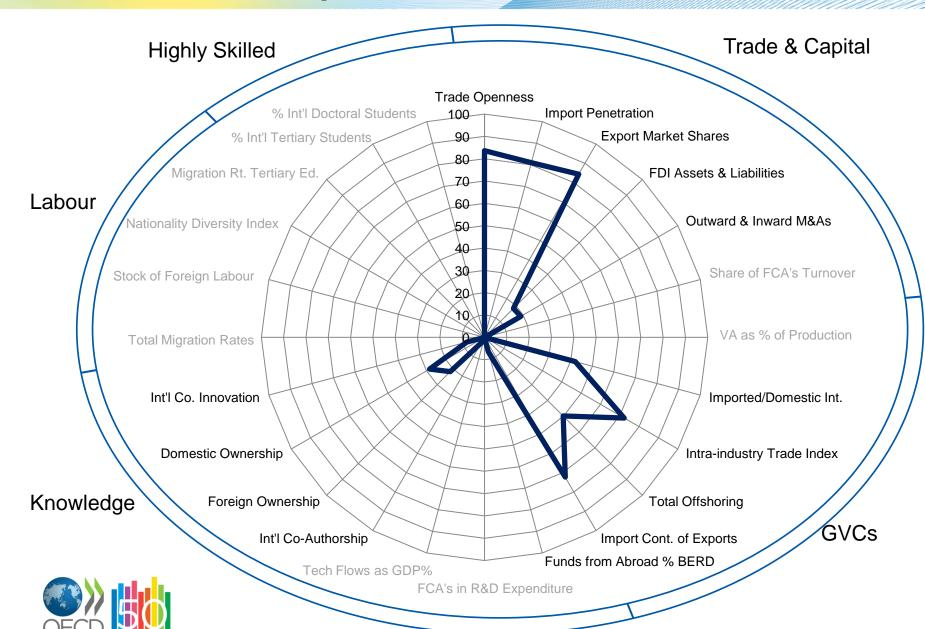
### Key indicators on the openness of Japan...



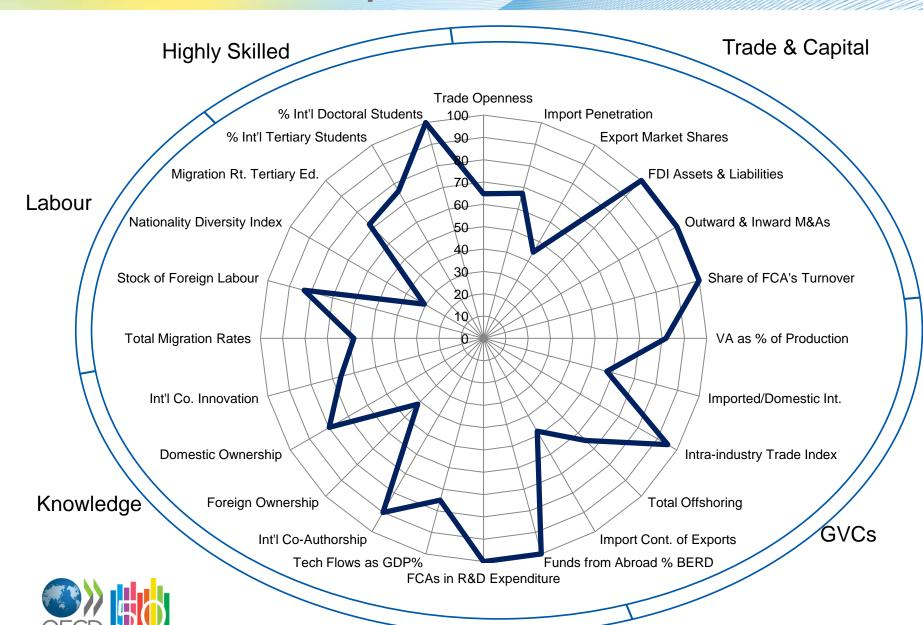
### ...compared to the openness of Korea...



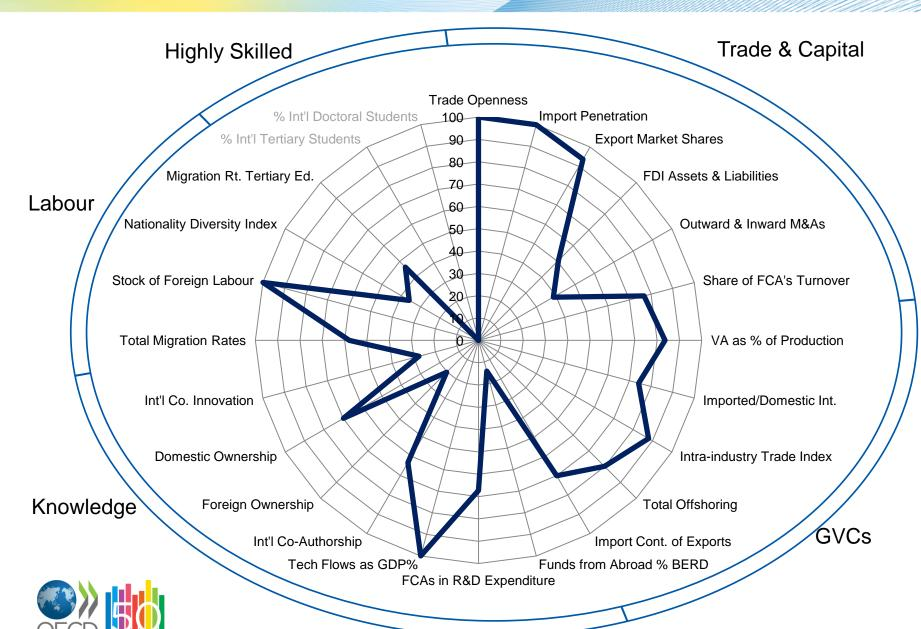
# ...the openness of China...



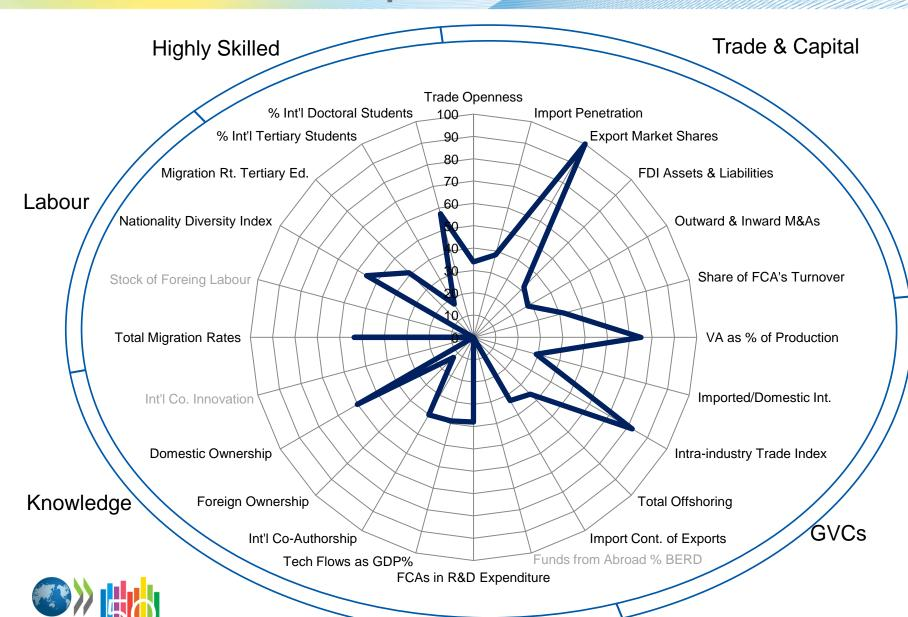
# ...the openness of UK...



# ...the openness of Germany...



# ...and the openness of the US



### Outline

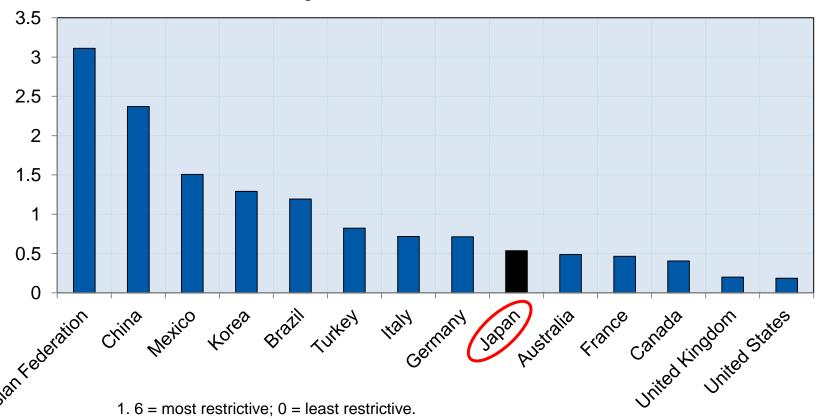
- The role of openness for economic growth
- International comparison of openness –
   Japan vs. other G20 countries
- Policies supporting openness



### Promoting trade and investment liberalisation

# Barriers to trade and investment are relatively low in Japan compared to other G20 countries ...

OECD Product Market Regulations: Barriers to Trade and Investment, 2008



- 2. Data may no longer fully reflect the current situation, in particular in fast reforming countries.
- 3. Data refer to beginning of 2008.

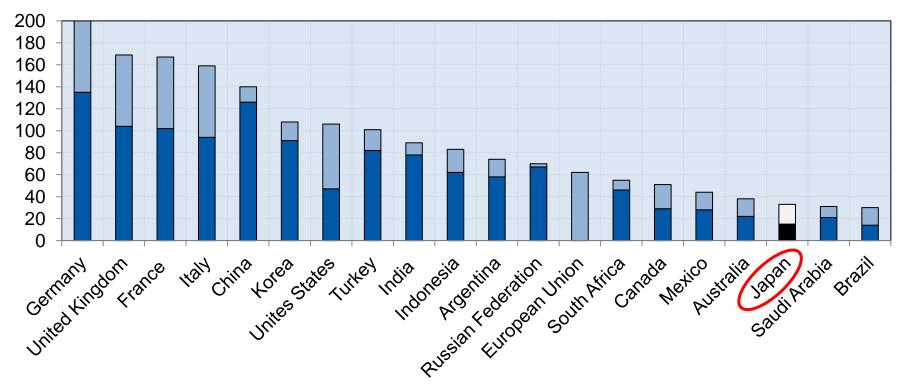
Source: OECD Product Market Regulations Database, 2008.

### Promoting trade and investment liberalisation

# ... but Japan has relatively few bilateral investment agreements ...

G20 Members' International Investment Agreements, as of 15 October 2010

■ Bilateral Investment Treaties (BITs) ■ Other IIAs

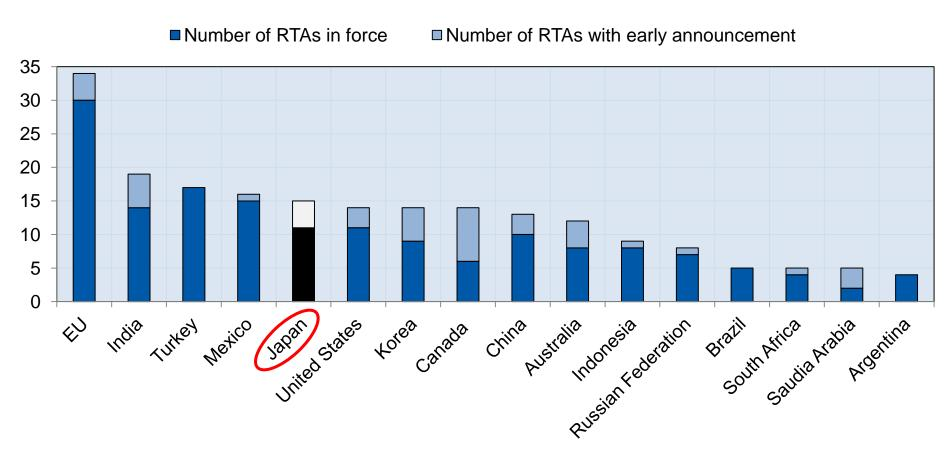




### Promoting trade and investment liberalisation

#### ... though relatively more regional trade agreements

Number of Regional Trade agreements in G20 countries





### The gains from regional economic integration: the EU

- Permanent rise of about 2% in GDP
- Boost in employment by almost 1 ½%
- Quadrupling of FDI within Europe, and increase in FDI into Europe
- Trade boosted by 38% by EU membership (with only 5% diverted from non-members), plus positive "Single Market Effect" of 9%
- "Soft" gains in global trade system and international economic governance



### Policies for openness of R&D and innovation

- Japan recently introduced:
  - R&D tax incentives
  - Reform to foster regional activities and revitalise urban areas
  - Changes in IPR legislation and specific
     IPR support towards SMEs
- But: international collaboration in innovation and science is weaker than in many other OECD countries



# Internationalisation of R&D and innovation: Sweden and Finland

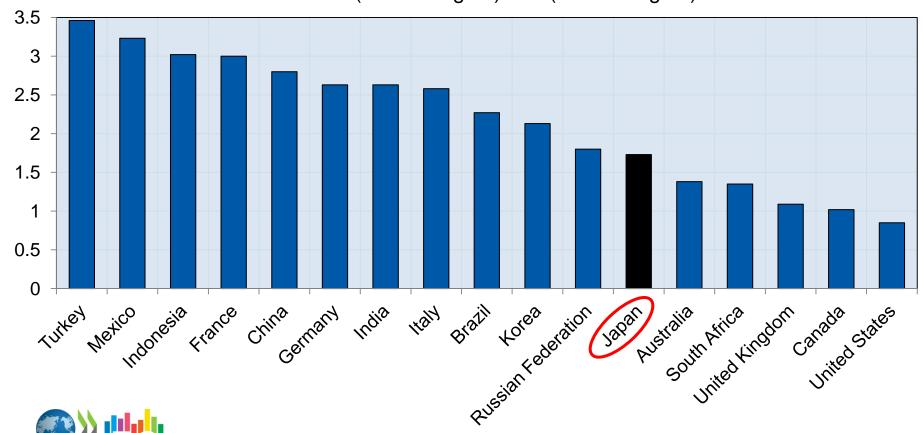
- Integrated need to promote internationalisation of national actors in innovation support programmes
- VINNOVA in Sweden:
  - redress systemic failures in NIS
  - promote collaboration among different innovation actors
- SITRA and TEKES in Finland:
  - create enabling conditions for domestic companies to integrate in GVCs
  - increase Finland's investment attractiveness;
  - promote international science and technology collaboration

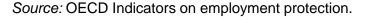


# Labour market policies

Overall, a high level of employment protection legislation is expected to have negative effects on the labour market.

Employment protection in selected G20 countries, 2008 Scale from 0 (least stringent) to 6 (most stringent)





# Increased openness through labour market reforms: Germany

- Erosion of international competitiveness and deterioration of public finances following reunification
- "Agenda 2010" played a role in maintaining an open economy, attracting investment and sustaining exports:
  - Labour market reforms
  - Social security reforms
  - Tax reforms

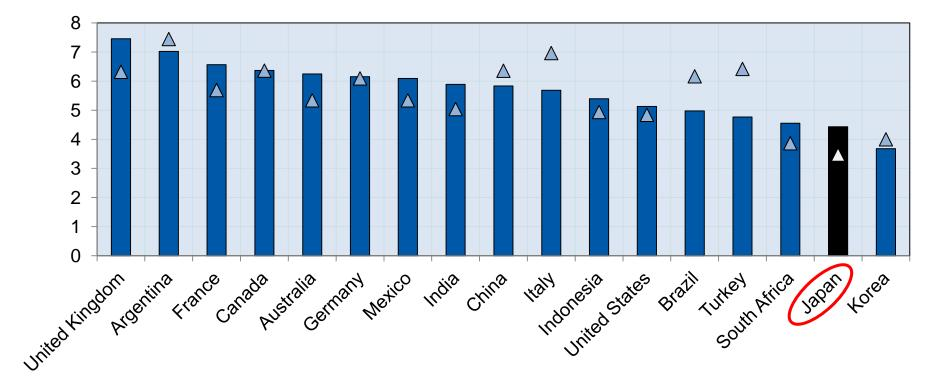


### Policies for skilled labour migration and mobility

# Japan's immigration policies are relatively strict for employing foreign labour

Immigration laws do not prevent your company from employing foreign labour IMD WCY executive survey based on an index from 0 to 10

■2010 △2000

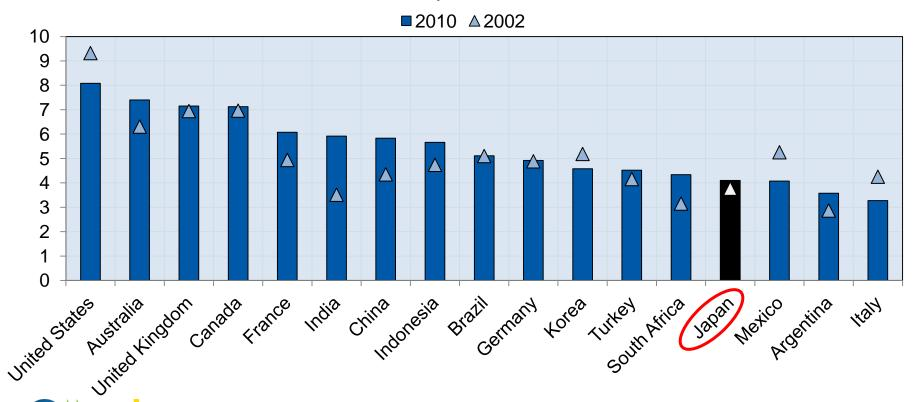




### Policies for skilled labour migration and mobility

Executives do not consider Japan's business environment conducive to attracting foreign highly-skilled people

Business environment is attractive to foreign highly-skilled people IMD WCY executive survey based on an index from 0 to 10





# Policies to promote the migration of the highly-skilled: Denmark and Norway

- Relatively recent migration countries, with foreignborn population rates below OECD average
- Introduced policies for attracting highly-skilled migrant workers, with some evidence of success:
  - Early employment schemes
  - Job search visa (also for students)
  - Reduction of top marginal tax rates
  - Progress in international schools
  - English language courses



### Conclusions

- Japan has actively promoted the free movement of goods and capital, and has promoted multilateral negotiations.
- Japan lags considerably in inward foreign direct investment, internationalisation of science and innovation, and openness to labour, notably highly-skilled workers.
- Further opening can strengthen future growth performance, as shown in the experience of other OECD countries.



# Report on Opening Japan

- Presentation based on OECD report *Opening Japan Comparison with other G20 countries and lessons learned from international experience*
- More detail and full details on indicators and their construction are available in the report.
- Report will be released in the coming weeks by OECD and will be accessible through the RIETI website.



# Thank you!

dirk.pilat@oecd.org

andrea.beltramello@oecd.org

